# Discover a better way to prepare for Back-to-School **staples**[]

### Save up to 10% when you spend \$50 or more

Dear Parents/Guardians,

The School Tools Program allows you to view and order the upcoming year's required supplies list for your child, as specified by their teacher. This is the most efficient way to ensure that your child has all of the core supplies they need on their first day back.

Ordering is easy:

- 1. Go to Staples.ca/SchoolTools
- 2. Click "Parents", and search for your class by school name and grade level or list ID.
- 3. Click on the correct class to see the list of items curated by your child's teacher. Ability to adjust selections.



Alternatively, you can scan the QR code to directly access your teacher's class list. Or copy and paste the URL below into your browser.

List ID: 1497144464769024

**Grade 1A** Edward Murphy

https://www.staples.ca/pages/schooltools#parents/itemsList/1497144464769024

Not only will you spend less on supplies, but you'll also be covered with a full quality guarantee and replacement warranty on everything you buy. Plus, you'll have exactly what your child needs to start the school year off right. Enjoy the total convenience of ordering from home – complete with **Free Delivery** either directly to your home, or to a store within 2-3 business days. Other benefits include:

- No cut-off date to order, you can order at any time, even year-round!
- "Buy More, Save More" 5% discount on orders \$25 or more, and 10% discount on orders \$50 or more, in addition to seasonal discounts.
- Ability to adjust selections: Items could be removed or added

Please note that all the items that are highlighted on your student's school list is what is included in the School Tools Package. We cannot guarantee colours for any of the school supplies.

#### Questions?

Visit our FAQ:

https://help.staples.ca/hc/enus/articles/360044791071-School-Tools-FAQs-Additional-help-for-parents Call us at 1-877-360-8500 to speak to a representative.

For inquires and exchanges please visit us at our store: 4625 Rue Jean-Talon E, Montréal, QC H1S 1K3



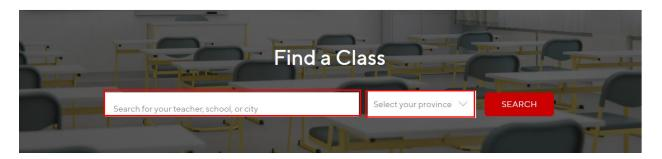
# École Edward Murphy School 1A

- 3 1" binders (1 blue, 1 black 1 green)
- 2 duo tangs (1 red, 1 yellow)
- Labels
- 4 small interlined and dotted copybooks (72 pages)
- 2 red pens
- 3 packs of HB pencils (12 in each pack)
- 5 glue sticks
- 2 liquid glue bottle
- 2 yellow highlighters
- 24 or more wax crayons
- 24 non-toxic markers
- 24 pencil crayons
- 6 white erasers
- 1 ruler (30 cm) (non-flexible) showing CM and INCHES
- 2 catechese copy books
- 1 package of construction paper (assorted colours)
- 1 sketchbook (9"x12")
- 1 pack of 8 dividers
- 1 pair of scissors
- 2 pencil cases
- 5 dry erase markers (Brand recommended: EXPO)

## **How to Purchase a School Tools Package**

Please follow the step-by-step instructions on how to place your order. Below are a series of pictures with red boxes to help guide you. Please be mindful that left-handed scissors are available, you may add them to your cart by searching for them using this item number:465033.

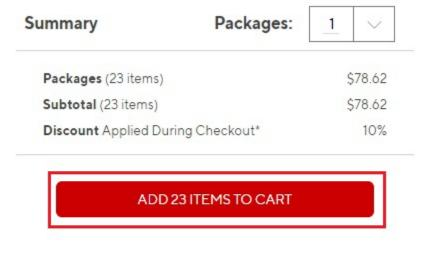
- 1. Click on the link: https://www.staples.ca/pages/schooltools#parents
- 2. Please enter the school and grade, along with the province.



3. You will be able to view the items on the list. You may change the quantity you wish to purchase, or you may remove the item from your cart.



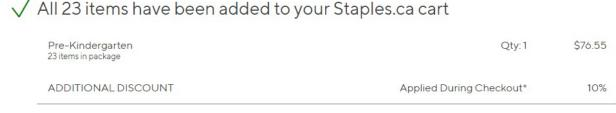
4. Once you finalize which items you would like to purchase, click on "add items to cart"



10% Extra Off When You Spend \$50+\*

\*NOTE: The School Tools program offers a "Buy More, Save More" pricing structure which gives parents 5% off School Tools lists totalling \$25 or more, and 10% off School Tools lists totalling \$50 or more

5. Once you add the items to your cart\*, you have the option to either "Shop on Staples" if you'd wish to add more items to your cart, or go straight to "View Cart" to be able to proceed to payment



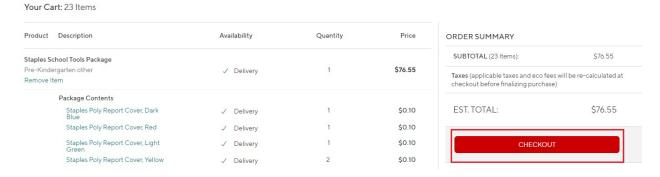
Shop on Staples

FIND ANOTHER CLASS

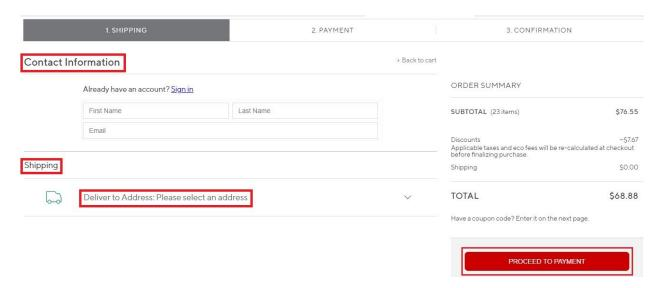
VIEW CART

\*Please view your cart to avoid accidentally duplicating your School Tools Package before proceeding to payment.

6. Double-check items in your cart, and click "Checkout"



7. Fill out your Contact Information, and Shipping Delivery Address. Click "Proceed to Payment".



8. Choose Card Payment type. Fill out Payment Information. Click "Place Order".

